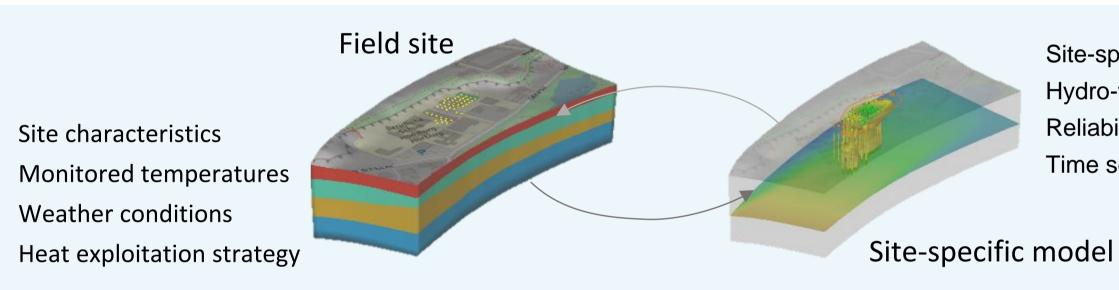
Sustainable operation of a BHE field in a vocational school considering groundwater flow and land cover change

Introduction

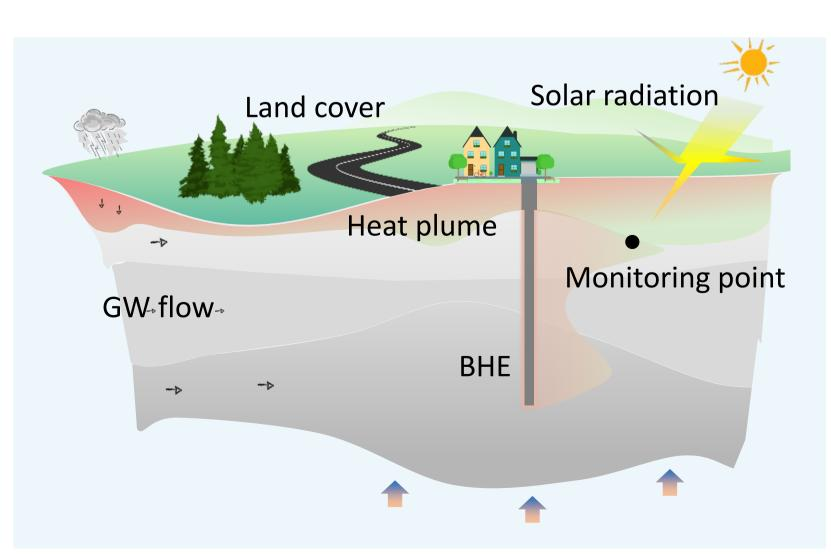
Shallow geothermal energy has been popularly used for house heating and cooling by combining borehole heat exchangers (BHEs) with a heat pump. In recent years, the issue of how to maintain the efficiency and sustainability of BHE systems has received increasing attention. An effective way to address this issue is to develop site-specific models that can provide accurate predictions of system performance. This site-specific forecasting model needs to meet some basic requirements, which allow

- to adequately account for important site characteristics that affect the performance of the BHE system
- to be able to calibrate and optimize the model based on field measurements
- to provide reliable model predictions and robustness



Methods

- A novel model was developed that is able to take into account all of the important factors. In addition to the geothermal gradient and ground heat conductivity, factors that have significant impacts on the heat production of a BHE system include groundwater flow velocity, heat flux on the ground surface, and subsurface heterogeneity [1].
- The developed model integrates site-specific geologic and hydrogeologic conditions, land cover changes, and solar radiation. This is because the monitored ground temperatures include not only the effects of BHE operation, but also thermal convection due to groundwater flow. Surface heat transfer and land cover changes can also have a significant impact on ground temperatures at shallow depths [2-3].
- Model calibration and validation was performed based on field measurements. including groundwater temperatures measured at multiple depths in monitoring wells.



Reference

- Herb W R, Janke B, Mohseni O, et al. Ground surface temperature simulation for different land covers[J]. Journal of Hydrology, 2008, 356(3-4): 327-343.

Quan Liu¹, Finn Weiland², Mu Huang², Niklas Kracht², Sven-Yannik Schuba², Peter Pärisch², and Thomas Ptak¹ ¹ Geoscience Center, University of Göttingen, Göttingen, Germany² Institute for Solar Energy Research Hamelin (ISFH), Emmerthal, Germany

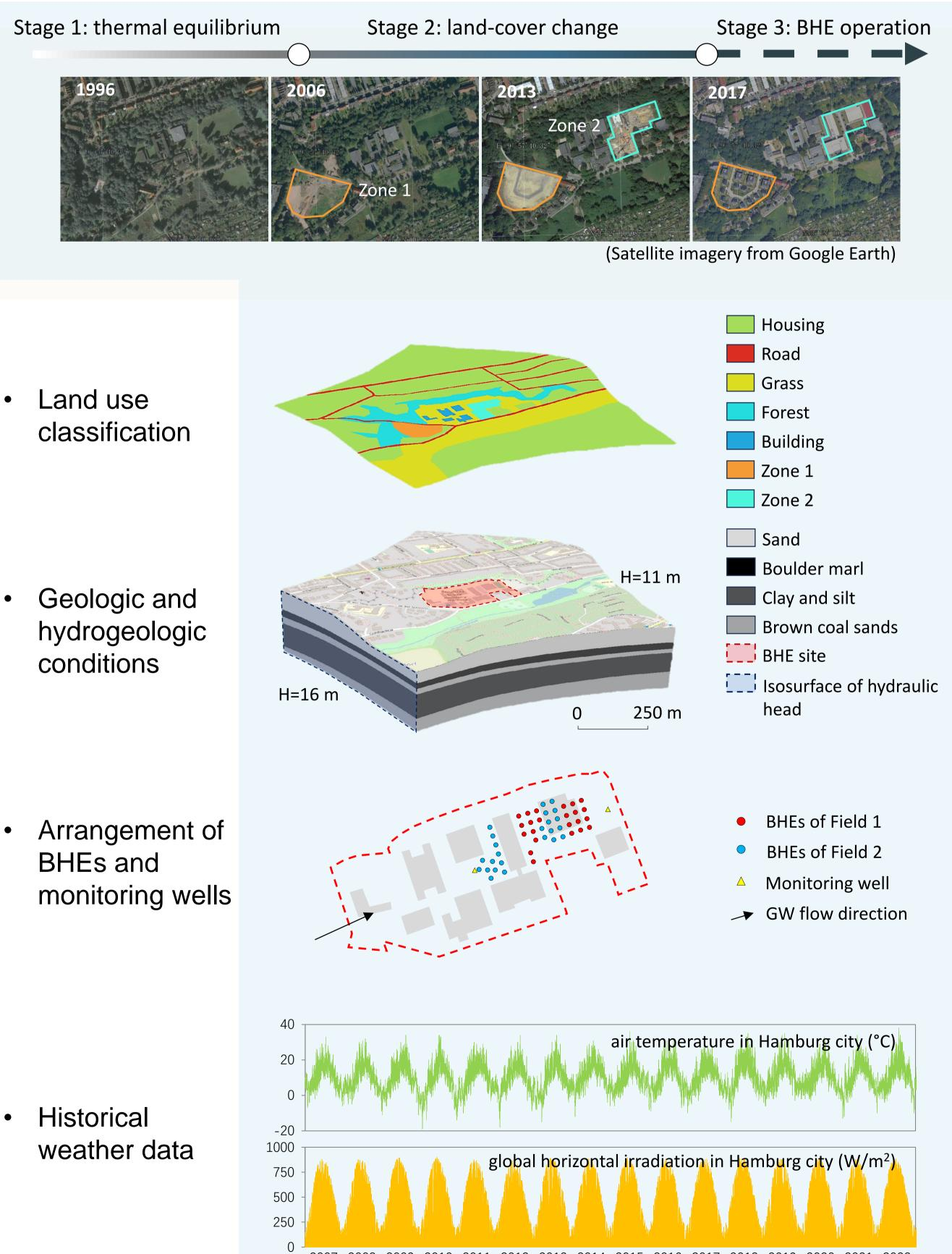
- Site-specific model Hydro-thermal boundaries Reliability analysis Time series forecasting

Case study

A BHE site located at a vocational school in Hamburg was selected for the case study. A total of 47 BHEs were installed at this site and have been in operation since 2015. Heat regeneration from solar radiation and air conditioning was considered at this site. In order to optimize the heat exploitation strategy and maintain the efficiency of this BHE system, a site-specific model was developed based on available site characteristics and information on land use change.

• Land cover change

Stage 1: thermal equilibrium

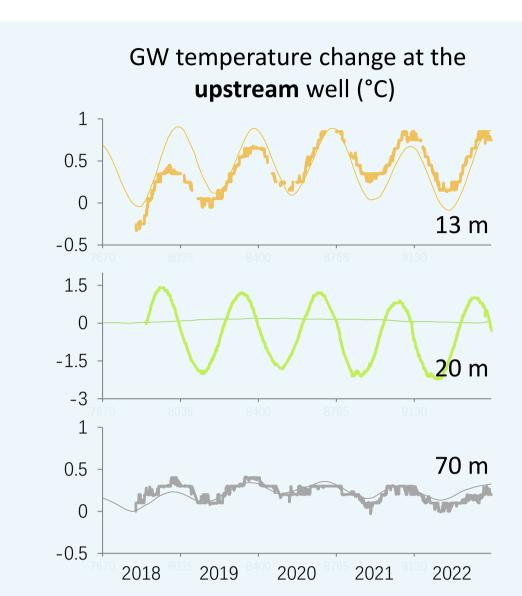


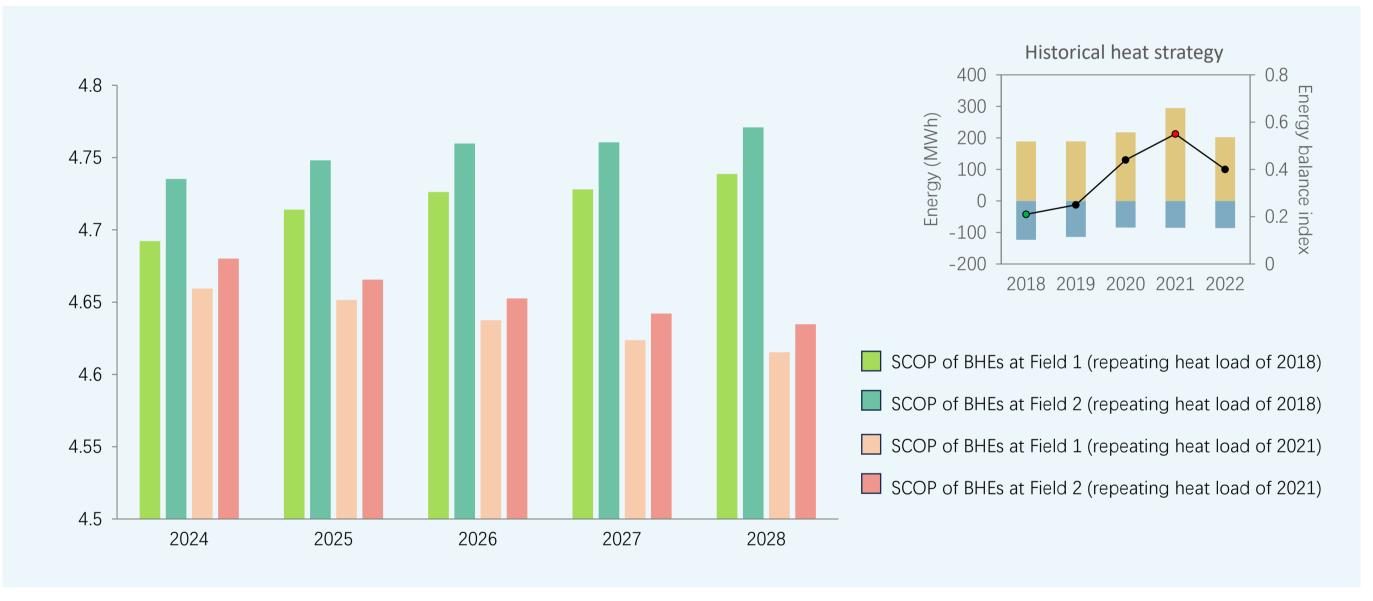
2007 2008 2009 2010 2011 2012 2013 2014 2015 2016 2017 2018 2019 2020 2021 2022

Liu Q, Weiland F, Pärisch P, et al. Influence of site characteristics on the performance of shallow borehole heat exchanger arrays: A sensitivity analysis[J]. Geothermics, 2023, 114: 102785. Rivera J A, Blum P, Bayer P. Analytical simulation of groundwater flow and land surface effects on thermal plumes of borehole heat exchangers[J]. Applied energy, 2015, 146: 421-433.

(Data from http://solcast.com)

Results





Conclusion

- and land cover change.
- temperatures in monitoring wells.
- the calibrated model.

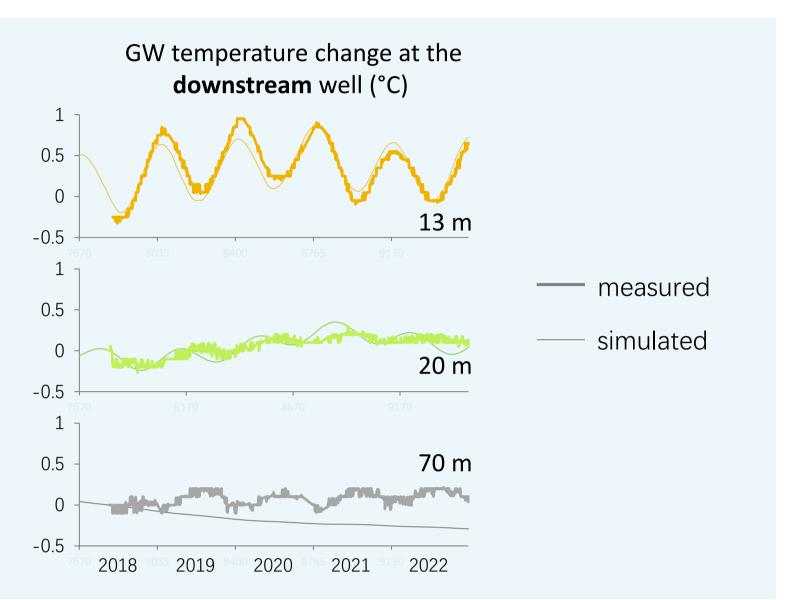
The developed model can be further used for sustainability assessment of the BHE system performance at the Hamburg site and for optimization of the heat exploitation strategy when considering heat regeneration.

Contact

Dr. Quan Liu **Geoscience** Center University of Göttingen Goldschmidtstr. 3 Email: guan.liu@uni-goettingen.de



Model calibration based on the measured temperatures in monitoring wells



Forecasting the SCOP (seasonal coefficient of performance) of heat pumps for the next 5 years, when repeating the heating strategy of 2018 and 2021

• A novel model was developed for the Hamburg BHE site, which can consider subsurface heterogeneity, groundwater flow, complex surface heat transfer,

Simulation results were in good agreement with the measured groundwater

The SCOP of the BHE system was predicted for the coming five years using

Acknowledgement



Bundesministerium für Wirtschaft und Klimaschutz